

Product Name

Model Number


LEN24, LEN36, LEN48, LEN60

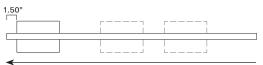
Lena Sconce

Project Name

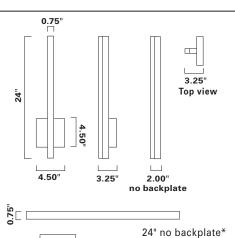
Fixture Type

Quantity





Slide the back plate along the length of the Ava body. AWAY FROM the direction of the LED Driver Bracket. Do not slide in the other direction, as this wall cause interference with the LED wires.



24"

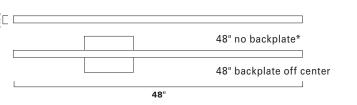


 Multiple Lenas of any length can be joined end to end for a continuous row

 Lena is available with a backplate / BK or without backplate / NBK

36" no backplate*

36" backplate centered



24" backplate off center

60" no backplate*

60" backplate centered

*When product is ordered with no backplate, driver is installed into wall

UL/ETL Listed

Product Name / Model / Dimensions				Mounting Options	Acrylic	Finish Options	Lamping	Options	
LEN - Lena Sconce									
SKU	Height	Projection*		Standard Wall Mount / WM	Standard Matte Opal Acrylic	Standard Brushed Aluminum / BA	Standard LED / LED		
LEN24	24"	3.25"	/'				SKU	Wattage	Integrated LED
LEN36	36"	3.25"							
LEN48	48"	3.25"			/ MA	Gloss	LEN24*	16	1170 lumens, 3000K, 85 CRI, 0-10VDC dimming
LEN60	60"	3.25"				White	LEN36*	25	1900 lumens, 3000K, 85 CRI, 0-10VDC dimming
* Product projection with backplate / BK						/ GW			
Product width .75" no backplate / NBK							LEN48*	34	2560 lumens, 3000K, 85 CRI, 0-10VDC dimming
Product width with backplate 4.50"								4.4	0400 00001/ 05 001 0 401/00 1
Backplate 24" 4.50" H x 4.50" W							LEN60*	41	3180 lumens, 3000K, 85 CRI, 0-10VDC dimming
Backplate 36", 48" and 60", 7.00" H \times 4.50" W									* universal driver accommodates both 120 - 277v